INDEX				
SHEET NO.	SUBJECT			
1	Concrete Bridge Railing Transition Index and General Notes			
2	Concrete Bridge Railing Transition, TPF-1 Plan and Elevation			
3	Concrete Bridge Railing Transition, TPF-1 Sections and Reinforcing Bar Bending Details			
4	Concrete Bridge Railing Transition, TPS-1 Plan and Elevation			
5	Concrete Bridge Railing Transition, TPS-1 Sections and Reinforcing Bar Bending Details			

GENERAL NOTES:


1. All reinforcing bars designated E shall be epoxy coated.

INDIANA DEPARTMENT OF TRANSPORTATION

CONCRETE BRIDGE RAILING TRANSITION INDEX AND GENERAL NOTES

SEPTEMBER 2019

STANDARD DRAWING NO. E 706-TTPP-01

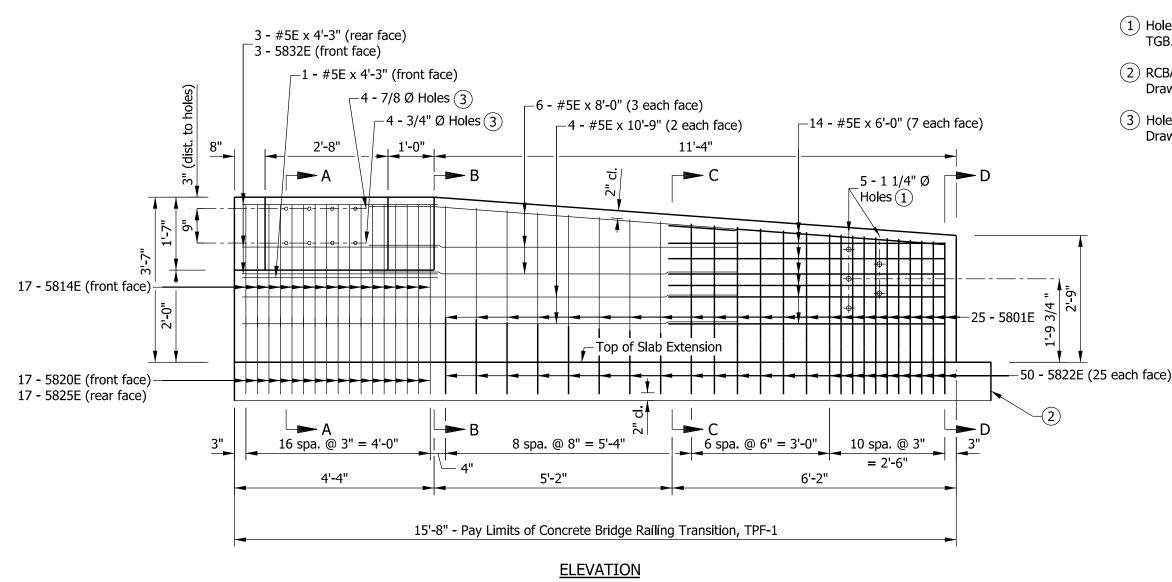


5/2/2019
NDARDS ENGINEER DATE

DESIGN STANDARDS ENGINEER

6/5/2019

CHIEF ENGINEER DATE



#5 E-

Reinforced Concrete Bridge Approach

PLAN

1'-6" lap

1'-0"

∠ 8 1/2 "

6" 6" 6"

/__ 5 1/2 "

(1) 1 1/4" Ø Holes

1'-6" lap

NOTES:

- (1) Holes for attachment of guardrail transition, MGS transition, or type TGB. See Standard Drawing E 706-CBRT-04 for details.
- (2) RCBA extension for bridge railing transition type TPF-1. See Standard Drawing E 609-TBAE-01 for details.
- (3) Holes for attachment of steel bridge railing type PF-1. See Standard Drawing E 706-BRPP-02 for details.


BILL OF MATERIALS						
Quantities are for one concrete bridge railing transition type TPF-1.						
EPOXY COATED REINFORCING BARS						
MARK OR SIZE	NO. OF BARS	LENGTH	WEIGHT			
5801E	25	5'-4"				
5814E	17	3'-0"				
5820E	17	3'-1"				
5822E	50	3'-7"				
5825E	17	4'-8"				
5832E	3	4'-3"				
#5E	4	10'-9"				
#5E	6	8'-0"				
#5E	14	6'-0"				
#5E	4	4'-3"				
Total Epoxy C Reinforcing B	730 LBS					
MISCELLANEOUS						
Concrete, Clas	1.5 CYS					
Surface Seal	119 SFT					

INDIANA DEPARTMENT OF TRANSPORTATION

CONCRETE BRIDGE RAILING TRANSITION, TPF-1 PLAN AND ELEVATION

SEPTEMBER 2019

STANDARD DRAWING NO. E 706-TTPP-02

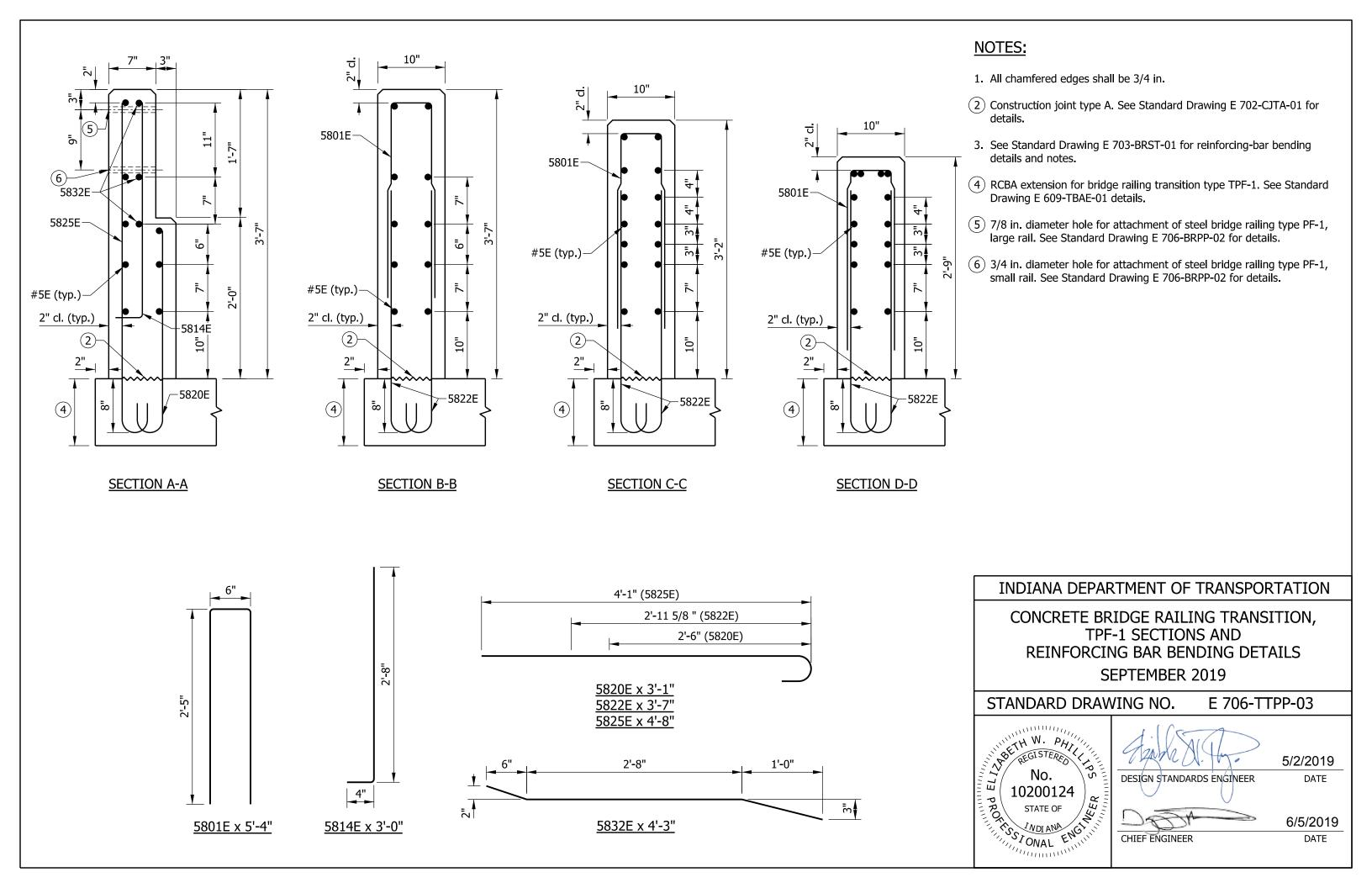


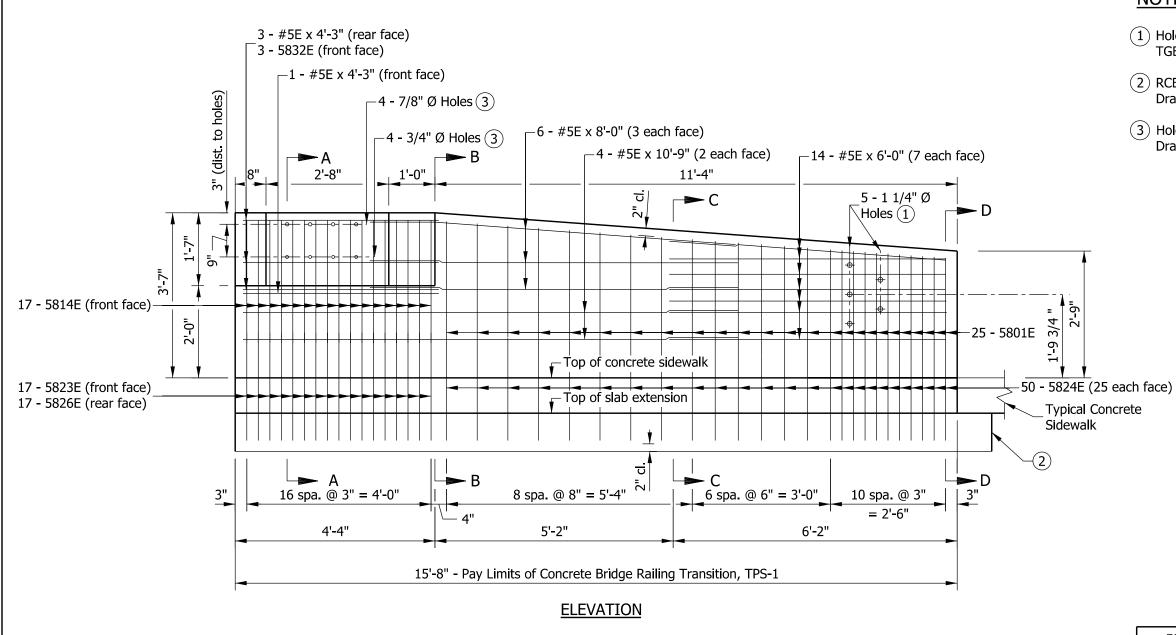
5/2/2019 DESIGN STANDARDS ENGINEER

6/5/2019 CHIEF ENGINEER DATE

DATE

1'-8"





#5E-

Concrete Sidewalk

PLAN

1'-6" lap

1'-0"

∠ 8 1/2 "

[¦]6"

4'-4"

[∶]6" [∶]6"

- 5 1/2 "

3/4

(1) 1 1/4" Ø Holes-

1'-8"

1'-6" lap

NOTES:

- 1 Holes for attachment of guardrail transition, MGS transition, or type TGB. See Standard Drawing E 706-CBRT-04 for details.
- 2 RCBA extension for bridge railing transition type TPS-1. See Standard Drawing E 609-TBAE-01 for details.
- (3) Holes for attachment of steel bridge railing type PS-1. See Standard Drawing E 706-BRPP-03 for details.


BILL OF MATERIALS						
Quantities are for one concrete bridge railing transition type TPS-1.						
EPOXY COATED REINFORCING BARS						
MARK OR SIZE	NO. OF BARS	LENGTH	WEIGHT			
5801E	25	5'-4"				
5814E	17	3'-0"				
5823E	17	3'-9"				
5824E	50	4'-3"				
5826E	17	5'-4"				
5832E	3	4'-3"				
#5E	4	10'-9"				
#5E	6	8'-0"				
#5E	14	6'-0"				
#5E	4	4'-3"				
Total Epoxy Co Reinforcing Ba	789 LBS					
MISCELLANEOUS						
Concrete, Class	1.9 CYS					
Surface Seal	131 SFT					

INDIANA DEPARTMENT OF TRANSPORTATION

CONCRETE BRIDGE RAILING TRANSITION, TPS-1 PLAN AND ELEVATION

SEPTEMBER 2019

STANDARD DRAWING NO. E 706-TTPP-04



DESIGN STANDARDS ENGINEER DATE

6/5/2019

CHIEF ENGINEER

DATE

